Guide on filling up LOA towards Indonesia (International)

Created on: 15 December 2023

Requirements towards Indonesia (International)

For Direct clients (Owner of SID directly connected to 8x8)

- 1. FORM SENDER REGISTRATION INTERNATIONAL SENDER ID
- 2. Client to 8x8 International (Non-Tsel)
- 3. 8x8 Sender ID Indonesia International (excel sheet)

For Non-Direct clients: (Owner of SID is not directly connected to 8x8)

- 1. FORM SENDER REGISTRATION INTERNATIONAL SENDER ID **Chained form is required**
 - FORM SENDER REGISTRATION INTERNATIONAL SENDER ID (End-client to Aggregator/Authorized Agent)
 - FORM SENDER REGISTRATION INTERNATIONAL SENDER ID (Aggregator/Authorized Agent to 8x8)
- 2. Client to 8x8 International (Non-Tsel) **Chained LOA is required**
 - Client to 8x8 International (Non-Tsel) (End-client to Aggregator/Authorized Agent)
 - Client to 8x8 International (Non-Tsel) (Aggregator/Authorized Agent to 8x8)
- 3. 8x8 Sender ID Indonesia International (excel sheet)

Note:

- 1. Only **1 Sender ID** can be registered per company as per telco's policy.
- 2. Sender ID is case sensitive; hence the Sender ID must be the same throughout the letters (e.g., if Sender ID is LAZADA, it should be LAZADA for all and not Lazada)
- 3. All documents provided should be in PDF format except for the excel sheet
- 4. Do not change any content in the template

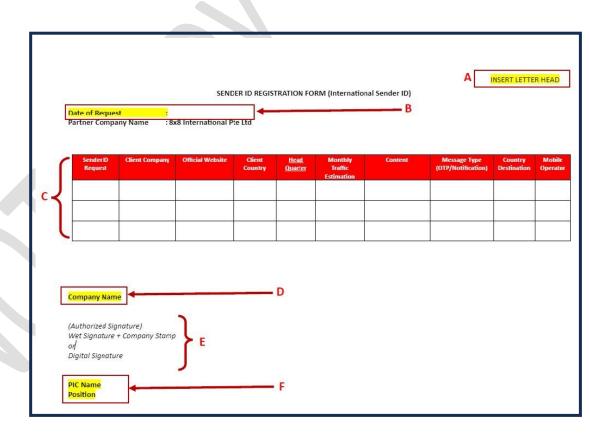


Direct Client

FORM SENDER REGISTRATION INTERNATIONAL SENDER ID

Guide


- A. Provide client's Company letterhead
- B. Fill in current date
- C. Fill in the following:
 - Sender ID (Alphanumeric only, minimum 3 and maximum 11 characters including spacing)
 - Client Company (Client's Company name)
 - Official Website (Client's Company website)
 - Head Quarter (Head Quarter location of client's company)
 - Monthly Traffic Estimation (Estimated message volume per month)
 - Content (Provide relevant content)
 - Message Type (Choose OTP or Notification based on the content provided)
 - Country Destination (Indonesia)
 - Mobile Operator (Mobile operators to be registered with)
- D. Fill in client's company name
- E. Wet Signature of Authorized Signatory and Company Stamp here (*Digital Signature is acceptable*)
- F. Fill in name of Authorized Signatory and title/designation



Client to 8x8 International (Non-Tsel)

Guide

- A. Provide client's Company letterhead
- B. Fill in client's reference letter number (Reference letter number is a unique identifier that is assigned to a particular document determined by the company)
- C. Fill in current date
- D. Fill in client's Company name
- E. Fill in client's Company name
- F. Fill in Authorized Signatory's name and position/designation
- G. Fill in client's Company name
- H. Fill in **Sender ID** (Alphanumeric only, minimum 3 and maximum 11 characters including spacing)
- I. Fill in client's Company name
- J. Wet signature of Authorized Signatory and Company Stamp here (*Digital Signature is acceptable*)
- K. Fill in Authorized Signatory's name and position/designation (Same as point F)



8x8 Sender ID Indonesia International (excel sheet)

Fill in the respective field in the excel sheet

- No (Numbering for sender ids: 1, 2, 3, ...)
- SenderID (Alphanumeric only, minimum 3 and maximum 11 characters including spacing)
- Client Company (Client's Company Name)
- Official Website (Client's website)
- Client Country (Country of client's Company)
- Head Quarter (Head Quarter location of client's company)
- **Monthly Traffic Estimation** (Estimated message volume per month)
- Content of The Message (Provide relevant content)
- OTP or Notification (Choose OTP or Notification based on the content provided)
- Country Destination (Indonesia)


No	SenderID	Client Company	Official Website	Client Country	Head Quarter	Monthly Traffic Estimation	Content of The Message	OTP or Notification	Country Destination

Non-Direct Client

Non-Direct Client

FORM SENDER REGISTRATION INTERNATIONAL SENDER ID (End-client to Aggregator/Authorized Agent) Guide

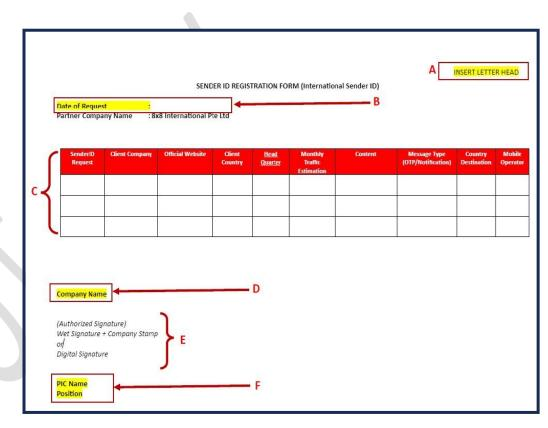
- A. Provide end-client's Company letterhead
- B. Fill in current date
- C. Change to Aggregator/Authorized Agent's Company name
- D. Fill in the following:
 - **Sender ID** (Alphanumeric only, minimum 3 and maximum 11 characters including spacing)
 - Client Company (End-client's Company name of client)
 - Official Website (End-client's Company website)
 - Head Quarter (Head Quarter location of endclient's company)
 - Monthly Traffic Estimation (Estimated message volume per month)
 - Content (Provide relevant content)
 - Message Type (Choose OTP or Notification based on the content provided)
 - Country Destination (Indonesia)
 - Mobile Operator (Mobile operators to be registered with)
- E. Fill in end-client's company name
- F. Wet Signature of Authorized Signatory and Company Stamp of **end-client** here (*Digital Signature is acceptable*)
- G. Fill in Authorized Signatory's name and position/designation of end-client



FORM SENDER REGISTRATION INTERNATIONAL SENDER ID (Aggregator/Authorized Agent to 8x8)


Guide

- A. Provide Aggregator/Authorized Agent's Company letterhead
- B. Fill in current date
- C. Fill in the following based on **end-client's** form:
 - Sender ID (Alphanumeric only, minimum 3 and maximum 11 characters including spacing)
 - Client Company (End-client's Company name of client)
 - Official Website (End-client's Company website)
 - Head Quarter (Head Quarter location of endclient's company)
 - Monthly Traffic Estimation (Estimated message volume per month)
 - Content (Provide relevant content)
 - Message Type (Choose OTP or Notification based on the content provided)
 - Country Destination (Indonesia)
 - Mobile Operator (Mobile operators to be registered with)
- D. Fill in Authorized Agent/Aggregator's company name
- E. Wet Signature of Authorized Signatory and Company Stamp of Authorized Agent/Aggregator here (Digital Signature is acceptable)
- F. Fill in Authorized Signatory's name and position/designation of Authorized Agent/Aggregator



Client to 8x8 International (Non-Tsel) (End-client to Aggregator/Authorized Agent)


- A. Provide end-client's Company letterhead
- B. Fill in **end-client's** reference number (Reference letter number is a unique identifier that is assigned to a particular document determined by the company)
- C. Fill in current date
- D. Change to Aggregator/Authorized Agent's Company name, address and attention.
- E. Fill in end-client's Company name
- F. Fill in end-client's Company name
- G. Change to Aggregator/Authorized Agent's Company name
- H. Fill in **end-client's** Authorized Signatory name and position/designation
- I. Fill in end-client's Company name
- J. Fill in **Sender ID** (Alphanumeric only, minimum 3 and maximum 11 characters including spacing)
- K. Fill in end-client's Company name
- L. Wet signature of **end-client's** Authorized Signatory and Company Stamp here (*Digital Signature is acceptable*)
- M. Fill in end-client's Authorized Signatory's name and position/designation (Same as point H)



Client to 8x8 International (Non-Tsel) (Aggregator/Authorized Agent to 8x8)

- A. Provide Aggregator/Authorized Agent's Company letterhead
- B. Fill in Aggregator/Authorized Agent's reference number

 (Reference letter number is a unique identifier that is assigned to a particular document determined by the company)
- C. Fill in current date
- D. Fill in Aggregator/Authorized Agent's Company name
- E. Fill in Aggregator/Authorized Agent's Company name
- F. Fill in Aggregator/Authorized Agent's Authorized Signatory's name and position/designation
- G. Fill in Aggregator/Authorized Agent's Company name
- H. Fill in **Sender ID** (Alphanumeric only, minimum 3 and maximum 11 characters including spacing)
- I. Fill in Aggregator/Authorized Agent's Company name
- J. Wet signature of Aggregator/Authorized Agent's
 Authorized Signatory and Company Stamp here (Digital Signature is acceptable)
- K. Fill in Aggregator/Authorized Agent's Authorized
 Signatory's name and position/designation (Same as point F)



8x8 Sender ID Indonesia International (excel sheet)

Fill in the respective field in the excel sheet

•	No	(Numbering for sender ids: 1, 2, 3,)
---	----	-------------------------------------	---

- SenderID (Alphanumeric only, minimum 3 and maximum 11 characters including spacing)
- Client Company (End-client's Company Name)
- Official Website (End-client's website)
- Client Country (Country of end-client's Company)
- Head Quarter (Head Quarter location of endclient's company)
- **Monthly Traffic Estimation** (Estimated message volume per month)
- Content of The Message (Provide relevant content)
- OTP or Notification (Choose OTP or Notification based on the content provided)
- Country Destination (Indonesia)

No	SenderID	Client Company	Official Website	Client Country	Head Quarter	Monthly Traffic Estimation	Content of The Message	OTP or Notification	Country Destination